

Temperature Sensor





V1.0

Ruggedised IoT Flood Sensor

The Urban.io Temperature Sensor allows you to accurately monitor the temperature of the air within a room, enclosure or open space.

Used in conjunction with an Urban.io Gateway the Temperature Sensor will read and transmit the current ambient temperature to the Urban.io Cloud Platform on a near real-time basis.

Measured data is securely displayed within the Urban.io Cloud Platform for reporting purposes. Through the use of dynamic profiles, thresholds can be set for each sensor which can trigger alarms that can be sent via email or SMS.

All recorded sensor data, historical summaries and alarms are made available for use within external software platforms via the IoT Data API.



Sensor Operation

₿

Temperature Sensor measures temperature in degrees celsius every 10 minutes and sends the results to the server.

Cloud Reporting Platform



IoT API



Email/SMS Alerts



Can be retrofit into any location in less than 10 minutes, with no special equipment required.

Core Features

Primary Sensing Element:

Digital temperature sensor integrated circuit

Secondary Sensing Elements:

- Fault detection (loss of sensing element)
- IoT network connectivity (Signal to Noise levels "SNR") Power Supply: 3.0 V CR2477 coin cell battery
- IoT device battery Level (% of remaining battery level)

General Sensor Features:

- Gateway to sensor network range:
 - 500m non-line-of-sight
 - 5km line-of-sight
- Operating Temperature: -40° to 85°C
- Power Supply: 3.0 V CR2477 coin cell battery (replaceable)
- Battery life: 2 years under normal operation
- Reading frequency: 1 Sample each 1 minute interval
- Data transmission frequency: 10 minute interval

Variants

Each sensor is packaged with three pluggable/snap-in antennas for use depending on the region you are deploying them into.

915 Band (915-925 MHz)

Suitable for South East Asia, Australia, North/South America 868 Band (863–870 MHz)

Suitable for Africa, Middle East, Europe

780 Band (779-787 MHz)

Suitable for China

Example Applications

Freezer / cooler door monitoring



HVAC testing



Environmental monitoring



Data center monitoring



O Can be retrofit into any location in less than 10 minutes, with no special equipment required.

Technical Specification

Maximum resolution over measured electrical range	16,383 detectable points
Measurement range	-40 to 125°C
Calibration / Drift	None
Accuracy	± 0.1°C
Temperature range (limited by battery)	-20°C to 85°C

Data Sampling and Reporting Frequency Specification

Standard measurement reporting heartbeat	10 minutes	
Standard measurement interval	10 seconds	
High resolution measurement interval (magnet mode)	10 seconds	
Priority event reporting	No	
Priority events reported per heartbeat	NA	

Power Specification

Supply Voltage	2.0 – 3.4 DVC replaceable CR2477 1AH lithium metal battery
Current consumption – sleep mode	6 uA
Current consumption — sensor active sampling mode	120 uA mS
Current consumption – radio RX mode	25 mA for 0.5 seconds
Current consumption — radio TX mode (max)	100 mA for 0.5 seconds

Environment Specification

Enclosure rating	IP67
Operating temperature electronic circuit board	-40°C to +85°C
Operating temperature CR2477 coin cell battery	-40°C to +85°C

Network Specification

Radio modulation Radio protocol Frequency bands

Frequency accuracy

915 MHz Band

Maximum output power
Default channel low, channel high
Default bandwith

868 MHz Band

Maximum output power Default channel low, channel high Default bandwith

780 MHz Band

Maximum output power Default channel low, channel high Default bandwith

Security Specification

Sensor data encryption

Certifications

 CE
 EN 301 489-x (EMC), EN60950 (safety)

 FCC
 CFR47, Part 15 for 915 MHz

500 kHz

923.3 MHz, 925.1 MHz

Urban.io IoT Generation 4.x

4th configurable

+17 dBm

±30kHz (±30ppm max)

780 MHz, 868 MHz, 915 MHz,

LoRa

+17 dBm @ 869.5, +12 dBm others 868.1 MHz, 869.5 MHz 125 kHz

+17 dBm 779.9 MHz, 783.0 MHz 250 kHz

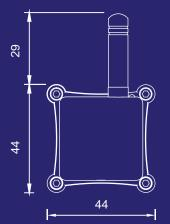
AES 128-Bit

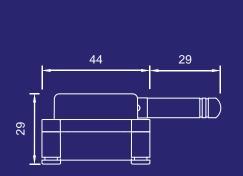
Dimensions and Mounting Temperature Sensor / UIO-G4RL-TES

Top View

Side View

Dimensions





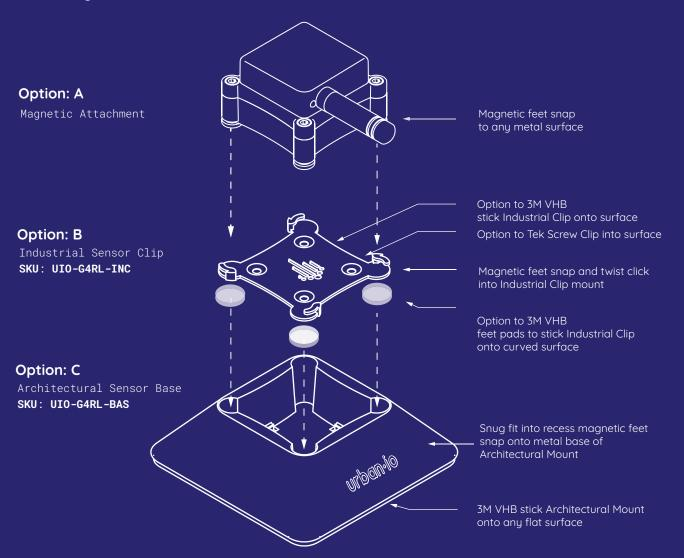
Length: 73 mm (with antenna)

Height: 29 mm

Width: 44 mm

Weight: 85 g

Mounting



O Can be retrofit into any location in less thatn 10 minutes, with no special equipment required.

в

Correct Positioning

This product is designed for usage with an Urban.io IoT Gateway. In ideal conditions with correct orientation of sensors and gateway antennas the following ranges can be achieved.

Up to 5km line-of-sight where there are no obstructions between the gateway and the sensor and they are placed on the same horizontal plane.

500m non-line-of-sight in an enclosed space where there are one or more obstructions (objects, walls, buildings) between the gateway and the sensor and it is placed on the same horizontal plane.

Where the sensors and gateways are placed in an enclosed space, the range can vary significantly. In addition incorrect antenna orientation, placement on different vertical planes, interruptions by walls, doors, boxes, ducts, pipes, machinery or any other large dense physical objects can affect the range even further. It is advised to avoid installation inside metal containers or behind metal objects.

Correct Usage

This product is designed for application in normal indoor and certain outdoor environments. The gateway housing is IP65 rated and as such is designed to be water and dust resistant as well as generally resistant to direct sunlight. However the 240v Power Adapter is not rated for outdoor usage.

Please avoid the following:


- Environments where there is extreme heat (above +60°C) or cold (below -20°C)
- · Environments where there is corrosive gas or fluids
- Environments which cause intermittent connectivity between gateway and sensors; this increases the frequency that sensors will scan for available networks and cause batteries to drain prematurely

Certifications



Urban.io proactively supports the interfacing of IoT sensor data with all industry leading Asset Management, Field Force and Work Management, Data Analytics and Machine Learning Platforms.

We provide the following Public APIs as well as pre-built API Adapters for the following Enterprise IoT Systems:



If you wish to interface our IoT device data with a platform not on this list please contact enquiries@urban.io